

FOLDING

AF-40 Series

Automated pharmaceutical folder saves setup time and increases productivity.

IMPROVE PRODUCTION EFFICIENCY.

Advanced automated features minimize make ready for quicker job turn around time.



BENEFITS

EASY SETUP

Icon based touchscreen provides quick and easy setup by selecting the sheet size and fold pattern. Advanced automated setup enables production of consistent, high quality folds with efficiency and high productivity.

VARIOUS CHECKING FUNCTIONS

A double counter is provided at both the feeder and delivery sections. This facilitates jobs that require accurate counting control. Various optional devices including the Barcode Reader and Image Checking System are also available.

STABLE FEEDING

A superior suction feed system and feed table control provides stable feeding operation.

EASY JOB RECALL

All the set up information can be stored in job memory for easy recall. Up to 200 jobs can be stored.

EASY ADJUSTMENT OF SCORING ROLLERS

The scoring roller position navigator is equipped so that positioning of the scoring wheels are simple, fast and accurate.

APPLICATION FLEXIBILITY

W50 x L100 mm (1.97" x 3.94") to W430* x L660 mm (16.92" x 25.98") sheets can be folded for a wide variety of applications such as leaflets and brochures. The L1,100 long register guide folder, AF-406FL and AF-406SL enable folding of large-sized sheets accurately. *Max. W500 mm when the PR-40S and ED-40S are connected.

CONFIGURATION FLEXIBILITY

The system allows simple to complex fold patterns. Common fold patterns can be selected from the touchscreen for easy setup. A variety of options such as buckles and fold rollers can be selected depending on the application.

MANAGE YOUR BINDERY WITH HORIZON'S BINDERY CONTROL SYSTEM

The iCE Series can be enhanced with automated workflow from upstream to postpress with iCE LiNK Horizon's next generation bindery control system that uses cloud technology.

AF-408F / 406F

AF-40F series automatically adjusts each guide for the buckle stoppers, feeder section, sheet register section, and scoring section including all the roller gaps. *AF-408FL and 406FL can feed sheet lengths up to 1,100 mm / 43.310".

AF-408F/408FL

8-buckle folder for complex fold patterns such as the zigzag fold (up to 9 panels).

AF-406F/406FL

6-buckle folder for a wide variety of fold patterns such as brochures and leaflet folding.



AF-408F + SCV-406



AF-406F + T-406F + SCV-406 + LT-40S

AF-406FL + T-406F + SCV-406

AF-406S / 402S

AF-40**S** series automatically adjusts each guide for buckle stoppers, feed section and sheet register section.

AF-406S/406SL

6-buckle folder for brochure and leaflet folding. *AF-406SL can feed sheet length up to 1,100mm / 43.310".

AF-402S

2-buckle folder for simple fold patterns.



AF-406S + SCV-406 + LT-40S



AF-402S + SCV-406

DIFFERENCES BETWEEN AF-40F AND AF-40S MODEL

UNIT	ITEM	AF-40F series	AF-40S series
	Suction head	Manual	Manual
Feeder	Ultrasonic double feed sensor	Standard	Option
Section	Table guide	Auto	Manual
	Sheet register guide	Auto	Auto
	Fold roller gaps	Auto	Manual
Fold Section	Buckle stopper	Auto	Auto
Section	Scoring navigator	Standard	Option
Second Station	Sheet register guide	Auto	Manual

MODEL NUMBER OF BUCKLES

MAIN UNIT OF EACH MODEL

				(SCV-406)	(BG-40S)
	AF-408F / AF-408FL	8	Full auto	Included	Option
First	AF-406F / AF-406FL	6	Full auto	Included	Option
Station	AF-406S / AF-406SL	6	Semi auto	Included	Option
	AF-402S	2	Semi auto	Included	Option
Second	T-406F	6	Full auto	Option	Included
Station	T-406S	6	Semi auto	Option	Included

*AF-408FL / 406FL / 406SL can feed sheet length up to 1,100 mm / 43.310".

STANDARD FOLD PATTERNS

*Nonstandard fold patterns can also be set up automatically by inputting the setup size for each fold.

SETUP

CONVEYOR

UNI

Num	Fold attern ber uckles	Single Fold	Accordion Fold	Zigzag Fold (4 panel)	Zigzag Fold (5 panel)	Zigzag Fold (6 panel)	Zigzag Fold (7 panel)	Zigzag Fold (8 panel)	Zigzag Fold (9 panel)	Short Fold	Letter Fold	Round Parallel Fold (4 panel)	Round Parallel Fold (5 Panel)	Double Parallel Fold (4 panel)	Double Parallel Fold (8 panel)	Double Parallel Fold (16 panel)	Gate Fold
	8	Yes	Yes	Yes	Yes	Yes	Yes	Yes	Yes	Yes	Yes	Yes	Yes	Yes	Yes	Yes	Yes
1ST STATION	6	Yes	Yes	Yes	Yes	Yes	Yes	No	No	Yes	Yes	Yes	No	Yes	Yes	No	Yes
- OZ	2	Yes	Yes	No	No	No	No	No	No	Yes	Yes	No	No	Yes	No	No	Yes

3

DETAILS FOR EACH SECTION.

AF-408F / 406F / AF-406S / 402S.



1 TOUCH PANEL DISPLAY



The 12.1 inch color touch-screen is icon-based for user-friendly operation. Each section is automatically set by inputting sheet size and fold pattern. Roller gaps can be adjusted by 5 μ m (0.005 mm) and the buckle stopper can be adjusted by 0.1 mm / 0.005" at the touchscreen. Up to 200 job settings can be stored in job memory.

Fold Roller Gaps (Auto for 408F and 406F)

All fold roller gaps are automatically set by inserting a single strip of paper. Gaps set according to sheet



thickness and fold pattern. Set-up time is greatly reduced with the elimination of sheet insertion for each roller gap.

2 SUCTION HEAD / ASSIST AIR




Table Guide Position (Auto for 408F and 406F) A newly designed suction head and feeding system enables consistent feeding. The innovative suction head and assist air provide accurate sheet separation and pick-up. Blowing air volume and height of the suction head can be adjusted according to sheet conditions for stable feeding of a wide variety of sheets.

3 FEED ROTOR



Quality polyurethane rotor provides high speed feeding without scratching. Feed timing and feed interval can be adjusted through the touchscreen. For small size stacks, the feeding operation can be done using only the feed rotor for stable feeding.

Ultrasonic Sensor

The ultrasonic double feed sensor works through the transmission of sound waves. Its



advanced detection ensures accurate double feed detection even with a solid black printed sheet.

*This feature is for the AF-40F series. It can be added to the AF-40S series with the optional sensor SD-40S.

SHEET REGISTER GUIDE



Register Guide Position (Auto)

The register guide is coated with a special anti-static plating, for troublefree folding of printed sheets, even in dry climates, where static can be a problem. A newly-designed register guide ensures stable transportation and accurate registration of a wide range of paper stocks. An automated register conveyor sets each guide depending on the sheet width.

BUCKLE PLATE



Buckle Plate Position (Auto)

Specially-coated buckle plates minimize paper friction to maintain fold accuracy. All the buckles are set up automatically with precise stepper motor drives for the sheet size and fold pattern selected. Each buckle has an integrated deflector/stopper.



6



Unique design and precision manufacturing insures folding accuracy and long roller life. Soft or hard urethane rollers are available depending upon folding requirements.

FOLD ROLLER SELECTIONS

FOLD ROLLER


FEATURE	NUMBER OF BUCKLES	MODEL
Soft urethane roller (Segmented):	8	RL-408-S
	6	RL-406-S
Regular fold roller for easy set up.	2	RL-402-S
Hard urethane roller (Segmented):	8	RL-408-H1
	6	RL-406-H1
Higher durability, grip, and roller gap setting is more controlled.	2	RL-402-H1
Hard urethane roller (Full length urethane):	8	RL-408-H2
	6	RL-406-H2
Suitable for thinner sheet with increased accuracy. Roller gap setting is critical.	2	RL-402-H2
Hard urethane roller (Segmented full length urethane)	8	RL-408-H3
	6	RL-406-H3
Suitable for thinner sheet with increased accuracy. Roller gap setting is critical.	2	RL-402-H3

FOLD ROLLER DRIVE



Flexible cross couplings are employed for consistent drive of the fold rollers, even with thick paper or complex folds, and accurate folding performance over the life of the machine. Horizon's unique belt drive system provides reliable, quiet operation.

PERFORATION / SCORING



Perforation, slit perforation, scoring and slitting can be performed. Scoring can be positioned easily using the uniquely designed scoring navigator. The position can be saved in job memory for easy recall of repeated jobs.

Scoring Navigator (Auto for 408F and 406F)

The scoring navigator allows the operator to accurately adjust the scoring and perforation position. Up/ down scoring and drive roller positions are indicated on the touch screen. The scoring set-up time is greatly reduced even for inexperienced operators. *The navigator can be mounted on the AF-40S series as an optional device (SN-40S).

DETAILS FOR EACH SECTION.

T-406F / T-406S.



9 RIGHT ANGLE CONVEYOR



Auto adjusting conveyor and guides with conical drive rollers efficiently transfers even complex folded sheets to the second fold section.

Register Guide Position (Auto for 406F)


The register guide on the second station is set automatically according to the sheet width and fold pattern.

10 DELIVERY BELT UNIT



The uniquely designed delivery belt unit can slide out for easy set up of scoring and perforating positions.

1 DELIVERY CONVEYOR



The standard delivery conveyor SCV-406 is appropriate for space saving system configurations. Conveyor height and delivery speed can be easily adjusted to the proper sheet delivery. More delivery unit options such as the knife unit and stacker are also available depending on your needs.

Delivery options for efficient paper handling.

PR-40S PRESS ROLLER UNIT

The strong and rigid press roller presses the folded sheets to form crisp tight folds. The press stacker can be used with the standing delivery unit ED-40.

ED-40S STANDING DELIVERY

- Tightly folded pieces are vertically stacked for easy offloading.
- An automatic batch kicker separates the pieces for easy counting.





KTU-40 MOBILE KNIFE UNIT

- A broad range of applications can be performed with the mobile knife unit. Both the right angle and parallel directions can be processed depending on folding patterns. Standing delivery is equipped as standard for easy handling of folded sheets. The buckle below the knife can be set for greater application flexibility.
- Optional conveyor KTU-PL is required for parallel configurations and thick signatures.

MKU-38 MOBILE KNIFE FOLD UNIT

 Rotatable knife unit can fold up or down for a wide range of sheets from 90 to 380 mm / 3.6" to 14.9" width.





Delivery options for efficient paper handling.

MKU-54T MOBILE KNIFE FOLD UNIT

- The MKU-54T is a mobile knife unit equipped with a buckle fold plate under the knife.
- Sheet width: 165 to 538 mm / 6.5" to 21.1"
- Letter fold and 8-page cross folds are possible.



PST-44 / PST-44L PRESS STACKER

- First roller removes air between sheets and the second roller presses the sheets tightly to compress the folded pieces with 4,000N pressure.
- Specially coated press rollers achieve tighter fold quality for a wide range of applications such as signatures from thinner sheets, thicker sheets or even 16 page booklets.
- Offset delivery function for efficient production.
- Sheet width: Up to 470 mm / 18.5"
- The delivery conveyor of the PST-44L is extended 300 mm compared to the PST-44.



PST-44

OPTION LIST

UPTION LIST		e: 1	Retrofittab	le Options	o: Factor	y Options
NAME	MODEL	DESCRIPTION	408F/FL	406F/FL	406S/SL	402S
Bridge Conveyor	BG-40S	For connecting the MKU-38, MKU-54T, KTU-40, LCV-54, SCV-406, PST-44, PST-44L, PSX-56 or PSX-56R.	•	•	•	•
Press Stacker	PST-44/PST-44L	Up to 440 mm / 17.3" width sheets can be received. Two models are available depending on space requirements.	•	•	•	٠
Mobile Knife Fold Unit	MKU-54T	Mobile knife unit with buckle under the knife.	•	•	•	•
Mobile Kille Fold Offic	MKU-38	Mobile knife unit for additional knife fold.		•	•	•
Press Stacker	PSX-56/PSX-56R	Tightly pressed signatures are stacked and delivered at a comfortable height. The PSX-56R is for opposite delivery direction.	•	•	•	•
Long Conveyor	LCV-54	1.3 m long conveyor supports the efficient production.	•	•	•	•
Press Roller Unit	PR-40S	High performance press roller ensures crisp tight folds. (4,000 N pressure)	•	•	•	•
Standing Delivery	ED-40S	Standing delivery unit improves the production efficiency for small sized signatures.	•	•	•	•
Mobile Knife Unit	KTU-40	Mobile knife unit with standing delivery.	•	•	•	•
Bypass Unit	KTU-KB	Replaces the fold roller below the knife. Even thick signatures can be transported smoothly by this bypass unit. (This is the optional device for the KTU-40.)	٠	•	•	٠
Parallel Fold Unit	KTU-PL	The parallel fold can be performed using the in-feed unit and stopper. (This is the optional device for the KTU-40.)	•	•	•	•

We have various kinds of options and peripheral equipment other than the ones listed above. Please contact your local dealer for detailed information.

Enhance quality control with these additional options.

LT-40S EXTENSION TABLE

 The extension table allows feeding of sheets up to 900 mm / 35.5" long.



BR-40S / BR-40SL BARCODE READER

 The barcode reader detects errors such as out of order pages or blank pages.



SENSOR FOR SMALL SIZE SHEETS

 The sensor adjusts the height of the feed table to ensure stable feeding of small size sheets.



AD-40S ALIGNMENT DETECTOR

 The sensor detects unfolded signatures or transport errors to prevent sheet jams in the second station.

OPTION LIST



SD-40S ULTRASONIC SENSOR (FOR AF-40S SERIES)

 The standard feed timing sensor can be replaced with the ultrasonic sensor. This sensor detects the space between sheets for accurate double feed detection.



IC-40S IMAGE CHECKER

 A camera scans the printed image to detect printing errors and human errors such as misloads.



WATER SCORING UNIT

 The water scoring unit applies water (mixed with alcohol) along the fold line at the register table. This enables the fold edge to be tightly pressed to improve the fold accuracy and quality. The fold rollers on the folder are rust-proof.



•: Retrofittable Options : Factory Options

						y options
NAME	MODEL	DESCRIPTION	408F/FL	406F/FL	406S/SL	402S
Ultrasonic Sensor	SD-40S	The sensor detects the space between sheets for accurate double feed detection.	Standard	Standard	•	٠
Extension Table	LT-40S	The extension table allows feeding of sheets up to 900 mm / 35.5" long.	•	•	•	٠
Barcode Reader	BR-40S/SL	The barcode reader detects errors such as out of order pages or blank pages.	•	•	•	٠
	IC-40S-U	A camera scans the top surface of sheets to identify any blank or misloaded sheets. For the AF-402S, AF-406F/S and AF-408F.	•	•	•	•
	IC-40SL-U	A camera scans the top surface of sheets to identify any blank or misloaded sheets. For the AF-402S, AF-406F/S and AF-408F.	•	•	•	•
Image Checker	IC-40S-L	A camera scans the bottom surface of sheets to identify any blank or misloaded sheets. For the AF-406FL/SL and AF-408FL.	•	•	•	No
IC-40SL-L		A camera scans the bottom surface of sheets to identify any blank or misloaded sheets. For the AF-406FL/SL and AF-408FL.	•	•	•	No
Sensor for Small Size Sheet	No	The sensor enables stable feeding of small size sheets.	•	•	•	•
Alignment Detector	AD-40S	Alignment detection on register conveyor.		٠	•	٠
Water Scoring Unit	No	Water scoring to achieve tighter fold quality.		*	*	*

*Contact your local dealer about availability of connection.

Horizon

We have various kinds of options and peripheral equipment other than the ones listed above. Please contact your local dealer for detailed information.

Various options to increase application flexibility.

LB-40S EXTENSION PARTS FOR BUCKLE

• Extension parts for 1st buckle to extend the maximum fold length to 430 mm / 13.78".



RB-40 REVERSING BUCKLE

 Provides versatility in folding pattern and imposition by reversing the sheet direction.



AF-ET4S EDGE TRIM UNIT

• The edge of parallel folded signatures can be trimmed.



BLADES

 A wide variety of optional blades are available for various applications.
(Blades in the photo are examples.)



OPTION LIST

OPTION LIST		•: F	Retrofittab	e Options	o: Factor	y Options
NAME	MODEL	DESCRIPTION	408F/FL	406F/FL	406S/SL	402S
Extension Parts for Buckle	LB-40S	Maximum fold length can be extended to 430 mm / 13.78".	•	•	•	•
Gate Fold Buckle	GFB-40	Gate fold buckle to produce closed gate fold applications.	٠	•	•	No
Reversing Buckle	RB-40	Provides versatility in the folding pattern and imposition by reversing the sheet direction.	٠	٠	•	•
Scoring Navigator	SN-40S	Enables easy scoring position adjustment by 0.1 mm intervals.	Standard	Standard	0	0
Strip Trim Unit	AF-ST4S	Strip trimming in the parallel fold section can be performed using slitters for multiple-up jobs.	٠	٠	•	•
Edge Trim Unit	AF-ET4S	The edge of parallel folded signatures can be trimmed.	•	•	•	•
Blades	No	Optional blades such as scoring, perforation and slit blades are available for variou applications.		•	•	•
Interface Unit	FABOX-40S	Interface unit to connect T-406A with AF-406F/FL and AF-406S/SL.	•	•	•	•

We have various kinds of options and peripheral equipment other than the ones listed above. Please contact your local dealer for detailed information.

 The gate fold buckle can be set up quickly, with no special skill for precise, accurate closed-gate folding.



SN-40S SCORING NAVIGATOR

 The scoring navigator can be added to the AF-40S series for accurate adjustment of scoring and perforation positioning with easy setup.
*Scoring navigator is a standard feature for the AF-40F series.



AF-ST4S STRIP TRIM UNIT

 Strip trimming in the parallel fold section can be performed using slitters for multiple-up jobs. The stripped width can be adjusted. (3 mm to 10 mm at 1 mm intervals)



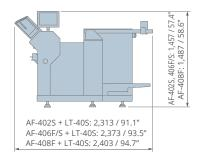
SPECIFICATIONS.

Machine Dimensions. (Unit: mm / inch)

AF-408F/406F/406S/402S

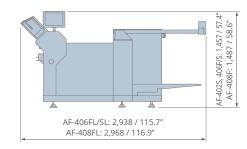
LT-40S (Option)

(Front View)



408FL/406FL/406SL

(Front View)



Select one among the rollers below. (Select a type of roller for each first and second station.)

		,					
		Material	Number of Buckle Plates	Model			
		Combination of soft	8	RL-408-S			
92" x 25.98"		polyurethane form	6	RL-406-S			
evice LT-40S		rubber and steel roller	2	RL-402-S			
/SL		Combination of hard	8	RL-408-H1			
′ x 3.94 /ice	Fold Rollers	polyurethane form	6	RL-406-H1			
nce		rubber and steel roller	2	RL-402-H1			
2" x 25.59"			8	RL-408-H2			
3.94"		Hard polyurethane form rubber	6	RL-406-H2			
the			2	RL-402-H2			
ported and station		Combination of hard	8	RL-408-H3			
h as sheet		polyurethane form rubber and steel roller	6	RL-406-H3			
ection of		(The rubber is also covered on the steel roller.)	2	RL-402-H3			
	Slit Perforation	No Accessories					
r minute	Perforation	No Accessories					
i minute	Scoring	Scoring blade width: 1 mm or 0.04"					
′9" to 13.77" 3-40S	Number of Holders	No Accessories					
79" to 11.02"	Automatic Setup Accuracy	Minimum Setting Dimension: 0.1 mm or 0.005"					
79" to 13.77" 79" to 11.02"	Delivery Height	1st Station: 871 mm or 34.3" 2nd Station: 758 mm or 29.9"					
79" to 13.77"	Vacuum Pump	Standard					
79" to 11.02"	Voltage/ Frequency	3-phase 200 to 220 V, 50 or Single Phase 220 to 240 V,					
79" to 13.77"		AF-408E:					
79" to 11.02"		W2,168 x D922 x H1,487 m	m or W85.4" x D)36.3" x H58.6"			
79" to 11.02"		AF-406F/S:					
.79" to 11.02"	Machine	W2,138 x D922 x H1,457 mm or W84.2" x D36.3" x H57.4"					
.79" to 11.02"	Dimensions	AF-406FL/SL: W2,938 x D922 x H1,457 mm or W115.7" x D36.3" x H57.4"					
.79" to 11.02"		AF-402S:					
.79" to 11.02"		W2,078 × D922 × H1,457 mm or W81.9" × D36.3" × H57.4"					
.79" to 11.02"		T-406F/S: W1,671 x D858 x H1,285 m	m or W65.8" x D	33.8" x H50.6"			

*The machine design and specifications are subject to change without any notice. *Specifications may vary depending on the job, paper quality, environmental influences, and various other factors. Please do a test run before starting production.

AF-408F / 408FL / 406F / 406FL / 406S / 406SL / 402S

AF-408F: 8 Buckles

Machine	AF-406F/AF-4065	: 6 Buckles				
Configuration	AF-402S: 2 Buckles					
	T-406F/T-406S: 6	Buckles (Second Station)				
Sheet Size	Width	Width x Length Max. 430 mm x 660 mm* or 16.92" x 25.98" *Up to 900 mm with optional device LT-40S *Up to 1,100 mm with AF-406FL/SL				
	l ≪ Length ¥I	Min. 50 mm x 100 mm* or 1.97" x 3.94 *Up to 60 mm with optional device				
		Width x Length Max. 430 mm x 650 mm or 16.92" x 25.59"				
	<u>_</u>	Min. 35 mm x 100mm or 1.38" x 3.94"				
Sheet Size for Second Station	Width	*Even if the sheet size is within the specification, it cannot be transported from the first station to the second station depending on the condition such as sheet type, fold pattern, and grain direction of sheet.				
Sheet Weight Range	Uncoated Paper 33 to 157 gsm Coated Paper 73 to 157 gsm					
Belt Speed	30 to 180 meters per minute or 98 to 590 feet per minute					
Production Speed	Suction Head 30	,000 cycles per hour				
	1st Station 1st Buckle Chute: 20 to 350 mm or 0.79" to 13.77" *20 to 430 mm or 0.79" to 16.92" with optional LB-40S					
	1st Station 2nd Buckle Chute: 20 to 280 mm or 0.79" to 11.02"					
	1st Station 3rd Buckle Chute: 20 to 350 mm or 0.79" to 13.77"					
	1st Station 4th B	auckle Chute: 20 to 280 mm or 0.79" to 11.02"				
	1st Station 5th B	uckle Chute: 20 to 350 mm or 0.79" to 13.77"				
	1st Station 6th B	uckle Chute: 20 to 280 mm or 0.79" to 11.02"				
Buckle Fold Length	1st Station 7th B	uckle Chute: 20 to 350 mm or 0.79" to 13.77"				
Length	1st Station 8th B	uckle Chute: 20 to 280 mm or 0.79" to 11.02"				
	2nd Station 1st E	Buckle Chute: 20 to 280 mm or 0.79" to 11.02"				
	2nd Station 2nd	Buckle Chute: 20 to 280 mm or 0.79" to 11.02"				
	2nd Station 3rd	Buckle Chute: 20 to 280 mm or 0.79" to 11.02"				
	2nd Station 4th I	Buckle Chute: 20 to 280 mm or 0.79" to 11.02"				
	2nd Station 5th I	Buckle Chute: 20 to 280 mm or 0.79" to 11.02"				
	2nd Station 6th I	Buckle Chute: 20 to 280 mm or 0.79" to 11.02"				

CONFIGURATIONS.

System configuration examples. (Unit: mm / inch)

Flexible modular concept increases folding capabilities.

SYSTEM CONNECTIVITY

FIRST S	TATION	AF-408F AF-408FL	AF-406F AF-406FL	AF-406S AF-406SL	AF-402S
Second	T-406 F	Possible	Possible	Not Possible	Not Possible
Station	T-406 <mark>S</mark>	Possible	Possible	Possible	Possible

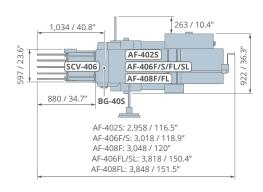
CONFIGURATION 1

Stand-alone with SCV-406

2-buckle, 6-buckle or 8-buckle configuration for brochure or leaflet folding.



AF-406F + SCV-406 + LT-40S (Option)



CONFIGURATION 2

Right angle system with SCV-406

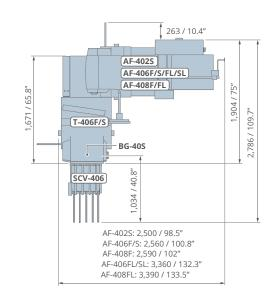
Buckle folding system is available with 2, 6 or 8 buckle plates in both the parallel and right angle sections. The right angle configuration expands folding patterns for applications, including direct mail and book signatures. This configuration also allows for scoring in the first station and folding on the second station for heavier weight stocks.



AF-406F + T-406F + SCV-406 + LT-40S (Option)

(Top View)

(Top View)



CONFIGURATION 3

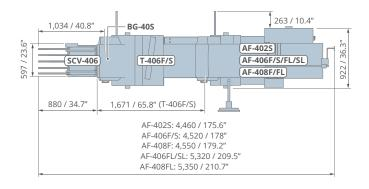
In-line System with SCV-406

Straight modular system for complex fold patterns such as 10-time zigzag folding.



AF-406F + T-406F + SCV-406 + LT-40S (Option)

(Top View)



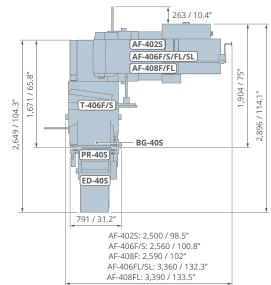
CONFIGURATION 4

■ Right Angle System with PR-40S + ED-40S

(Top View)



AF-406F + T-406F + PR-40S + ED-40S + LT-40S (Option)



CONFIGURATIONS.

System configuration examples. (Unit: mm / inch)

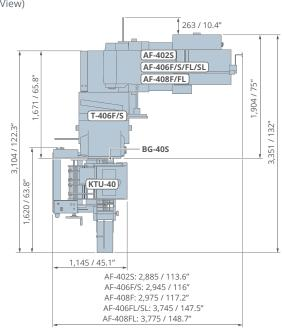
CONFIGURATION 5

Right Angle System with KTU-40

(Top View)



AF-406F + T-406F + KTU-40 + LT-40S (Option)



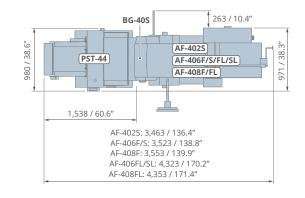
CONFIGURATION 6

In-line system with PST-44



AF-402S + PST-44

(Top View)



SPECIFICATIONS.

For optional delivery units.

	PR-40S					
Signature Size	Maximum Width 400 mm or 15.7 Minimum Width 30 mm or 1.19" Length 25 mm or 0.99					
	Vidth Length KLength KLength KLength KLength KLEngth K	ne opening atures can delivered				
Thickness of Folded Piece	Max. 3 mm or 0.12"					
Belt Speed	30 to 180 meters per minute					
Number of Press Rollers	Press Roller x 1					
Voltage/Frequency	Single Phase 200 to 240 V, 50 or 60 Hz					
Machine Dimensions	W791 x D657 x H1,066 mm or W31.2" x D25.9	" x H42.0"				

	l	ED-40S			
Signature Size	Width Width Width Width Width Width Winnum Width 400 mm or 15.74" Length 150 mm or 5.90" Minimum Width 30 mm or 1.19" Length 20 mm or 0.79" (*) *Note that even if the minimum height is or 0.79" or above, depending on the ope amount of the signatures, the signature sometimes not be transported or delive between the upstream device and the E				
Thickness of Folded Piece	Max. 3 mm o	or 0.12"			
Stack Capacity	Max. 395 mr Min. 5 mm c				
Belt Speed	30 to 160 meters per minute				
Voltage/Frequency	Single Phase 200 to 240V, 50 or 60 Hz				
Machine Dimensions	W982 x D624	4 x H1,153 mm or W38.7" x D24.6" x H45.4"			

KTU-40				
Signature Size	Width	(Cross Knife Fold	Width x Length Max. 400 x 220 mm or 15.7" x 8.6" Min. 90 x 20 mm or 3.6" x 0.8"	
		Parallel Knife Fold	Max. 220 x 150 mm or 8.6" x 5.9" Min. 40 x 70 mm or 1.6" x 2.8"	
		Vertical Stacking Section	Max. 220 x 150 mm or 8.6" x 5.9" (When offset function is not used) 190 x 150 mm or 7.4" x 5.9" (when offset function is used) Min. 20 x 22 mm or 0.8" x 0.9"	
Belt Speed	30 to 180 meters per minute or 99 to 590 feet per minute Adjustable with knob manually			
Buckle Fold Length	20 to 110mm or 0.08 to 0.43" (Manual Setup)			
Belt and Roller Gap	Fold Roller Section: Max. 4 mm or 0.157"			
Voltage/Frequency	Single Phase 200 to 240 V, 50 or 60 Hz			
Machine Dimensions	W1,140 x D1,620 x H1,180 mm or W44.9 " x D63.8" x H46.5"			

MKU-38				
Signature Size	Width x Length Max. 380 x 280 mm or 14.9" x 11.0" Min. 90 x 20 mm or 3.6" x 0.8"			
Sheet Weight Range	Uncoated Paper 35 to 210 gsm			
Belt Speed	30 to 180 meters per minute 99 to 590 feet per minute			
Belt and Roller Gap	Fold Roller Section: Max. 4 mm or 0.157"			
Voltage/Frequency	Single Phase 200 to 240 V, 50 or 60 Hz			
Machine Dimensions	W685 x D858 x H1,283.5 mm or W27.0" x D33.8" x H50.6"			

PST-44 / PST-44L				
Signature Size	Width	Maximum Width With Offset Delivery: 440 mm or 17.322"		
		Without Offset Delivery: 470 mm or 18.503" (In either delivery, the maximum width is 380 mm or 14.96" when the extension belt section is used.)		
		Minimum Length 50 mm or 1.969" (When the extension belt section is used)		
Signature/Booklet Thickness	Max. 4 mm or 0.15"			
Press Roller Speed	30 to 180 m per minute			
Offset Amount	30 mm or 1.18"			
Number of Press Rollers	Air Remove Roller x 1, Press Roller x 1			
Voltage/Frequency	3-phase 200 to 220 V, 50 or 60 Hz Single Phase 200 to 240 V, 50 or 60 Hz			
Machine Dimensions	PST-44 : W1,845 x D980 x H1,359 mm or W72.7" x D38.6" x H53.6"			
	PST-44L : W2,145 x D980 x H1,359 mm or W84.5" x D38.6" x H53.6"			

MKU-54T				
Signature Size	Width	Width x Length Max. 538 x 350 mm or 21.1" x 13.7" Min. 165 x 80 mm or 6.5" x 3.2"		
Sheet Weight Range	Uncoated Paper 35 to 244 gsm			
Belt Speed	50 to 180 meters per minute			
Belt and Roller Gap	Fold Roller Section: Max. 2 mm or 0.024" *When making a letter fold using a A4 size booklet Up to 3 sheets (12 pages) of normal paper of 81 gsm Up to 4 sheets (16 pages) of normal paper of 64 gsm			
Buckle Fold Length	60 to 150 mm or 2.36" to 5.90" (Manual Setting)			
Voltage/Frequency	Single Phase 208 to 240 V, 50 or 60 Hz			
Machine Dimensions	W860× D1,180 × H1,280 mm or W33.9" x D46.5" x H50.4"			

*The machine design and specifications are subject to change without any notice.

*Specifications may vary depending on the job, paper quality, environmental influences, and various other factors. Please do a test run before starting production.





Horizon International Inc.

1601 Asahi, Shinasahicho, Takashima, Shiga, 520-1501, Japan Phone : +81-740-25-4570 Fax : +81-740-25-5820 www.horizon.co.jp

Horizon GmbH

Pascalstrasse 20 25451 Quickborn / Germany Phone : +49 4106 8042-0 Fax : +49 4106 8042-199 www.horizon.de