



# FOLDING ICE FOLDER AFV-56K Series

**Next Generation Folder** 





i = Intelligence, Integration, Interaction

- **C** = Connection
- **E** = Efficiency

### All Connected... Optimize the finishing process with automation and workflow.

The iCE series is a new product line-up which is designed to provide added value to our customers. A new operator interface for a more intuitive operation. Advanced automation to provide increased efficiency and productivity. In addition, connecting with an iCE LiNK workflow system provides a totally connected work environment.

# HIGH QUALITY AND PRODUCTIVITITY WITH ADVANCED AUTOMATION.

Newly added functions bring folding quality and operation to the next level.

#### **BENEFITS**

#### EASY SETUP

Icon based touchscreen provides quick and easy setup without any manual adjustment. Fully-automated setup enables any operator to produce consistent, high quality folds with efficiency and high productivity.

#### **ADVANCED AUTOMATION**

Advanced automation allows operator setup without opening the safety / sound reduction covers. Self learning software is equipped to help achieve high quality and high productivity without relying on operator skills.

#### **APPLICATION FLEXIBILITY**

Flexible machine configurations and a variety of options allow for a wide range of applications such as pamphlets, pocket maps and direct mailers.

#### **STATUS RECOGNITION**

The LED lights in the AFV-56K indicate the operational status by switching colors to identify the system status at a glance. The lights serve as white working lights when the cover is open. The color of the lights can be chosen from the touch panel.

#### MANAGE YOUR BINDERY WITH HORIZON'S BINDERY CONTROL SYSTEM

The system can be enhanced with automated workflow from upstream to post-press with iCE LiNK, which uses cloud technology, Horizon's postpress management system.





AFV-566FKT + PST-44



# **KEY FEATURES FOR MORE PRODUCTIVITY.**

Exclusive new features allow labor saving production with user friendly operation.

#### **ADVANCED AUTOMATION FOR EASY SETUP**

#### **Adjustment for Skewed Folds**

The sheet register guide angle and buckle plates are automatically set by entering the sheet size and fold pattern at the touchscreen. The precise folds can be produced without highly skilled or experienced operators.

#### **Roller Gap Adjustment**

 All fold roller gaps are automatically set by inserting a single strip of paper. Gap setting is completed according to the sheet thickness and fold pattern. Set-up time is greatly reduced with the elimination of sheet insertion for each roller gap.

#### **Automated Register Conveyor**

- The vacuum register guide sets automatically according to the sheet width. Sheets are properly aligned to the guide for folding accuracy.
- Five vacuum chambers adjust automatically for sheet length, coated or uncoated surface. Vacuum can be adjusted individually based on sheet condition and the setting can be memorized for easy recall.
- Efficient blower motors insure long lasting performance and energy efficiency.

#### **APPLICATION FLEXIBILITY**

• A wide variety of fold patterns can be set by selecting the icons on the touch screen. Non-standard fold patterns can also be set up automatically by entering the setup size for each fold.

Buckle Fold + Knife Fold	8 page Cross Fold	Letter Fold + Cross Fold	Accordion Fold + Cross Fold	DM Fold (Letter)	DM Fold (Accordion)	16 page Double Cross Fold
Buckle Fold	Single Fold	Accordion-Fold	Zigzag Fold (4 Panel)	Zigzag Fold (5 Panel)	Zigzag Fold (6 Panel)	Zigzag Fold (7 Panel)
	Short Fold	Letter Fold	Round Parallel Fold (4 Panel)	Double Parallel Fold	Single Fold + Double Parallel Fold	Gate Fold
Knife Fold	Single Fold	Accordion-Fold	Letter Fold	Letter Fold	Double Parallel Fold	Double Parallel Fold









#### **NEW FEATURES INCREASE EFFICIENCY AND QUALITY**

#### **Easy Setup of Fold Section**

The position and angle of the knife fold stopper are automatically set without any manual setup including replacement of the knife stopper.

\*The knife stopper requires replacement depending on the sheet size.




The hold-down roller sets to the proper position to prevent the sheet from bouncing back after hitting the knife stopper. The roller position is automatically adjusted when the sheet or fold pattern is changed.



#### **Higher Productivity**

 Maximize productivity with auto interval function. The interval is adjusted to the best setting depending on the sheet thickness and fold pattern for stable production.



#### **Reduced Downtime**

• Easy access to each section for easy maintenance and jam removal to reduce down time.

- Transport guide can be moved to the left.





 Covers on both sides of knife fold section can be opened.

5

		AUTOMATED SETUPS
Feed Section	Table Guide	Table guide moves to proper loading position according to the sheet width.
ed tion	Suction Head	Suction head moves to feeding position according to the sheet length.
She	Sheet Register Guide	Register guide moves to proper position according to sheet width.
Sheet Transport	Sheet Register Guide Vacuum Air Amount	Vacuum fan amount is set automatically according to the sheet length, sheet weight range, sheet thickness.
spor	Sheet Hold-down Guide	Sheet hold-down guide adjusts to sheet width for smooth sheet transfer to fold section.
t Section	Sheet Edge Guide	Sheet edge guide sets to proper position to support sheet edge for smooth sheet transport.
tion	Register Guide Angle	Register guide angle can be adjusted from - 4 mm to + 4 mm.
	Roller Gap	Roller gap sets up automatically according to the sheet thickness and folding pattern by inputting the single sheet into the caliper.
Fold	Buckle Stopper	The buckle stopper position is set automatically depending on the sheet size and fold pattern.
Section	Hold-down Rollers	Hold-down roller moves automatically to search for the proper position depending on the fold pattern.
tion	Knife Stopper	Knife stopper sets to the proper position according to the fold pattern.
	Feed Interval for Knife Folding	Feed interval is adjusted automatically to decrease the interval between sheets according to the sheet and fold pattern.

# **DETAILS FOR EACH SECTION.**

# **1** TOUCH PANEL DISPLAY



The 12.1 inch color touch-screen is icon-based for user-friendly operation. Set-up and operation can be done at the touchscreen. Up to 999 job settings can be stored in job memory. The job settings saved in the existing AFC-566F can be transferred to the AFV-566FKT/564FKT.

#### Remote Controller

Wired remote controller with jog dial allows for start, stop feeding and test feeding from a remote position. Fine tuning of all automated settings is also possible via the remote control.


### 2 SUCTION HEAD / ASSIST AIR



Newly designed suction head and feeding system enables easy setup and consistent feeding. Innovative suction head and assist air\* provide accurate sheet separation and pick-up. Blowing air volume and height of the suction head can be adjusted according to the sheet condition for stable feeding for a wide variety of printed materials.

\*The assist air kit SAB-56V with adjustable nozzle height is available as an option.


#### FEED ROTOR



Quality polyurethane rotor provides high speed feeding without scratching. The suction angle adjustment enables stable feeding by adjusting the angle of suction air according to the sheet condition. The supersonic and photoelectronic double feed detect sensors come standard for superior double feed protection.

#### Supersonic Sensor

The supersonic double feed sensor works through the transmission of sound waves. Its advanced detection ensures accurate double feed detection even with a solid black printed sheet.



# 4 SHEET REGISTER GUIDE



The register guide is coated with a special anti-static plating, for troublefree folding of printed sheets, even in dry climates, where static can be a problem. The register guide ensures stable transportation and accurate registration of a wide range of paper stocks. Newly added cover provides noise reduction and safe operation. All the sections set-up automatically and the operator does not need to open the cover for the change over process. Newly designed sheet control reduces waste when a feed error happens. Mis-fed sheets are stopped prior to entering the fold section for easy operator removal.

#### **BUCKLE PLATES**



Uniquely designed buckle plate enables improved folding accuracy and consistency for a wider range of substrates, including thin or light weight sheets. Specially-coated buckle plates minimize paper friction to maintain fold accuracy. When feeding from a printed roll, the uniquely designed automatic gate mechanism of dynamic buckle plate enables changing fold patterns on the fly.

#### **6** FOLD ROLLERS

Unique design and precision manufacturing insure folding accuracy and long roller life. Soft or hard urethane rollers are available depending upon folding requirements.



RL-566VS/RL-564VS Soft Urethane Roller

RL-566VH1/RL-564VH1 Hard Urethane Roller



#### 7 PERFORATION / SCORING



Perforation, slit perforation, scoring and slitting can be performed. Durable scoring unit is employed for accurate scoring. Optional devices are available for strip trimming of multiple-up jobs, trimming the closed side of glued signatures and punch perforation.

\*Optional strip trim unit AF-ST5N is shown in the photo.

#### 8 KNIFE FOLDING



Newly designed rigid and durable knife unit provides consistent quality knife folding. No need to open the knife cover for setup. The entire setup, such as installing the stopper guide, knife angle adjustment and hold down roller position is automated.

# **OPTIONS.**

# Options for the Feeder and Folding / Perforation / Scoring Sections.

# SSK-56V SMALL SIZE KIT

- Minimum 105 mm or 4.13" width sheet can be fed. (Standard: 128 mm or 5.04")
- The side air will be used for feeding instead of the suction head.




# LT-56V EXTENSION TABLE

 The feed table and suction head are extended for sheets up to 1,100 mm or 43.31" length. (Standard: 900 mm or 35.43")




# FP-56V / FP-56VP FRONT PERFORATION UNIT

 Accurate perforation before folding is ideal for direct mail applications and page tear out applications. Jump perforation is possible as an option.



# IC-56V-U / IC-56V-L IMAGE CHECKER

 The camera verifies the image on the sheet with the preset image to identify any blank and misloaded sheets.



# SAB-56V SIDE AIR BLOWER

- Side air nozzle sets according to the height of sheets on the feeder for more accurate sheet separation and pickup.
- Increased air control for small format and light weight sheets.



### **CLF-56V** CLEAR FILE

 This device controls the feed rotor to stop the rotation each time sensitive stock or transparencies are fed into the folder. This intermittent operation can prevent making scratches on the sensitive stocks while standing by for feeding.



#### CGU-51 GLUING UNIT

The gluing unit can produce 8-page or 12-page glued booklets and direct mail applications.





### **GFB-56V** GATE FOLD BUCKLE

 The gate fold buckle can be set up quickly, with no special skill for precise, accurate closed gate folding.



# BLADES

 A wide variety of optional blades are available for various applications. (Blades in the photo are examples.)

Unit: mm (Cut x Blank, Slitter Blade (\phiS1) Blade (\phiS1) 1.4×0.8 Blade (\phiS1) Blade (\phiS2) 1.2×5 Litter Blade B

FEE	DER SECTION		•: Retrofitta	able Options o:	Factory Options
	NAME	MODEL	DESCRIPTIONS	AFV-566FKT	AFV-564FKT
		P-56V	Pump for CE.	•	•
Sel	Dump	P-56VUL	Pump for UL.	•	•
Selection	Pump	P-56VSH	Noise reduction cover is attached. (*-6 reduction)	•	•
0n		P-56VX	Long-life type (*Durability time of blade: 20,000 hours)	•	•
	Air Integration Kit	AI-56V	Power saving type of air compressor. The pump is not required.	•	•
	Small Size Kit	SSK-56V	Minimum 105 mm or 4.13" width sheet can be fed. (Standard: 128 mm or 5.04")	•	•
	Side Air Blower	SAB-56V	Side blowing assist air for stable feeding.	•	•
	Extension Table	LT-56V	Maximum 1,100 mm or 43.3" sheet can be loaded. (Standard: 900 mm or 35.43")	•	•
	Mark Sensor Kit	MS-56V	A camera scans the mark on sheets to identify any blank or misloaded sheets.	•	•
	Mark Camera Kit	IMC-56V	A camera reads the end mark on sheets to separate the signatures.	•	•
	Clear File	CLF-56V	This device controls the feed rotor to prevent sensitive stocks from being scratched.	•	•
	Interface Unit	DIFV-56	Transports the sheets cut from the paper roll to the AFV-566/564FKT.	•	•
	Barcode Reader Kit	BR-56DF	Reads the data matrix to switch the fold pattern for dynamic folding.	٠	•

We have various kinds of options and peripheral equipment other than the ones listed above. Please contact your local dealer for more information.

#### FOLDING / PERFORATION / SCORING SECTION

OLDING / PERFORATION /	SCORING	•: Retrofitt	able Options o:	Factory Optio
NAME	MODEL	DESCRIPTIONS	AFV-566FKT	AFV-564FK
Steel and Soft-formed	RL-566VS	8 rollers for 6 buckle plate unit	•	No
Polyurethane Combination Roller	RL-564VS	6 rollers for 4 buckle plate unit	No	•
Divid Urothana Dollar	RL-566VH1	8 rollers for 6 buckle plate unit	•	No
Rigid Urethane Roller	RL-564VH1	6 rollers for 4 buckle plate unit	No	•
Front Derforation Unit	FP-56V	Removable metal anvil roller is used for front perforation unit	0	0
Front Perforation Unit	FP-56VP	Removable resinous roller used for front perforation unit	0	0
Skip Perforation Unit	JM-AF	Perforation head for skip perforation	٠	٠
Skip Perforation Control Unit	JM-C56V	Controller for JM-AF	0	0
Punch Perforation Unit	AF-PP5N	Punch perforation for the parallel fold section	٠	٠
Strip Trim Unit	AF-ST5N	Strip trimming after parallel folding	•	٠
Edge Trim Unit	AF-ET5N	Edge trimming for the parallel fold section	•	٠
Flat Deflector below knife	FD-K56V	Flat deflector for the lower knife buckle	•	٠
Perforation Shaft below Knife	KPS-56V KPS-56VM	For install the KT-CR56V, KT-SP56V, KT-PP56V, KT-ST56V and KT-ET5 (KPS-56VM is for retrofitting)	•	٠
Creasing Roller below Knife	KT-CR56V	Creasing unit for the lower knife buckle (KPS-56V / KPS-56VM is required)	•	•
Slit Perforation Unit below Knife	KT-SP56V	Slit perforation of cross folded signatures (KPS-56V / KPS-56VM is required)	•	•
Punch Perforation Unit below Knife	KT-PP56V	Punch perforation of cross folded signatures (KPS-56V / KPS-56VM and KT-SP56V are required)	•	٠
Strip Trim Unit below Knife	KT-ST56V	Strip trimming after the cross fold section for multiple-up jobs (KPS-56V / KPS-56VM is required)	٠	٠
Edge Trim Unit below Knife	KT-ET5	Edge trimming of cross folded signatures (KPS-56V / KPS-56VM is required)	•	•
Cold Gluing Unit	CGU-51	Gluing unit produces 8-page or 12-page glued booklets and direct mail applications.	٠	٠
Cold Gluing Unit Kit	CGU-K56V	A attachment kit for CGU-50	0	0
cold Gluing One Kit	CGU-K56VFP	A attachment kit for CGU-50 (with front perforation)	U	Ū
oft Polyurethane Roller with Groove	RL-CG56VS	Fold roller with groove in the center	0	0
Segmented Soft Polyurethane Roller	RL-SEG56VS	Segmented roller for adjustable gluing location	•	•
Segmented Buckle Chute	SGB-56V	Segmented plate for adjustable gluing position	•	•
Image Checker	IC-56V-U	A camera scans the top surface of sheets to identify any blank or misloaded sheets.	٠	٠
Image Checker IC-56V-L		A camera scans the bottom surface of sheets to identify any blank or misloaded sheets.	٠	٠
Gatefold Buckle	GFB-56V	Gate fold buckle to produce closed gate fold application	•	•
Ionizer	INZ-56V	Ionizer for smooth sheet transportation without any trouble with static electricity	•	•

We have various kinds of options and peripheral equipment other than the ones listed above. Please contact your local dealer for more information.

# **OPTIONS.**

# Optional Units for the Delivery Section.

# LCVV-56 LONG CONVEYOR

- A wide belt surface is capable of efficiently delivering any size folded piece.
- Conveyor height is easily adjusted to the proper sheet delivery height.
- Conveyor running mode can be set from the touch panel of the folder.



# PST-66 / PST-44 / PST-44L PRESS STACKER

- First roller removes air between sheets and the second roller presses the sheets tightly to compress the folded pieces with 12,000N or 4,000N pressure for the PST-66 and PST-44/44L respectively.
- Specially coated press rollers achieve tighter fold quality for a wide range of applications such as signatures from thinner sheets, thicker sheets or even 16 page booklets.
- Offset delivery function for efficient production.
- Sheet width: Up to 690 mm or 27.1" for PST-66 Up to 470 mm or 18.5" for PST-44/44L
- The delivery conveyor of PST-44L is extended 300 mm compared to the PST-44.

# PR-40S PRESS ROLLER UNIT

 Strong and rigid press roller presses the folded sheets to form crisp tight folds. The press stacker can be used with the standing delivery unit ED-40S.

# ED-40S STANDING DELIVERY

- Tightly folded pieces are vertically stacked for easy offloading.
- An automatic batch kicker makes separation for easy counting.

# PSX-56 / PSX-56R PRESS STACKER

- Stacked signatures or booklets of a preset amount are delivered to a comfortable height for easy packaging.
  Rigid, large diameter rollers apply 1.2 tons of pressure for crisp, tight and flat folds. Applications can be stacked 1-up, 2-up or 3-up for efficient production.
- 20 job memory positions for easy recall of repeated jobs.







### MKU-54T MOBILE KNIFE FOLD UNIT

- The MKU-54T is a mobile knife unit equipped with a buckle fold plate under the knife.
- Sheet width: 165 to 538 mm or 6.5" to 21.1"
- Letter fold and 8-page cross folds are possible.

### T-564A / T-566A BUCKLE UNIT

- A wide range of fold patterns such as map folds or face up and face down 16 page signature folding can be performed with this additional buckle station.
- Stand alone color touch screen enables set up of the folding buckle plates instantly with simple and intuitive operation.

#### Cross Folder AFV-566FKT / AFV-564FKT Horizon 11

### DELIVERY SECTION

NAME	MODEL	DESCRIPTIONS	NOTES
Long Conveyor	LCVV-56	Standard delivery conveyor. The running mode can be set by the touch panel of the folder AFV-566FKT/564FKT.	
	LCV-54	Conveyor keeps moving when the folder stops.	
Press Stacker	PST-44 / PST-44L	0.4 tons of pressure can be applied to press and stack the signatures.	Adapter cable CMC-P5V25 is
Press Stacker	PST-66	1.2 tons of pressure can be applied for tighter fold quality.	required.
Press Stacker	PSX-56 / PSX-56R	Tightly pressed signatures, direct mailers or booklets are stacked and delivered at a comfortable height.	Adapter cable CMC-P4V is required.
Book Block Stacker BBS-40 / BBS-40L		Signature book blocks are accumulated and tack glued for downstream processing.	Adapter cable CMC-P5V25 is required.
Standing Delivery ED-40S		Small applications are delivered in the vertical posture for easy handling after delivery.	Adapter cable CMC-P3V is required *Not required when connecting with the PR-40S.
Press Roller Unit PR-40S		High performance press roller ensures crisp tight folds with 0.4 tons of pressure.	Adapter cable CMC-P3V is required.
Mobile Knife Fold Unit	MKU-54T	Mobile knife unit with buckle under the knife	Adapter cable CMC-P4V is required.
wobile kille Fold Unit	MKU-38	Mobile knife unit for additional knife fold	Adapter capie CIVIC-P4V is required.
Buckle Unit	T-566A / 564A	Additional buckle station to maximize folding capabilities	Adapter cable CMC-P3V is required.

#### MKU-38 MOBILE KNIFE FOLD UNIT

Rotatable knife unit can fold up or down for a wide range of sheets from 90 to 380 mm or 3.6" to 14.9" width.



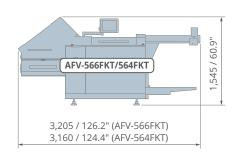


# **SPECIFICATIONS.**

## Machine Dimensions. (Unit: mm / inch)

### AFV-566FKT / AFV-564FKT

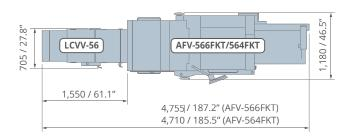
(Front View)



### **CONFIGURATION 1**

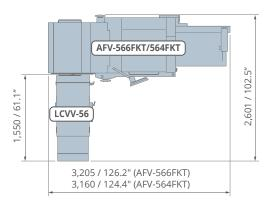
LCVV-56 (Parallel Fold)

(Top View)



#### LCVV-56 (Cross Fold)

(Top View)



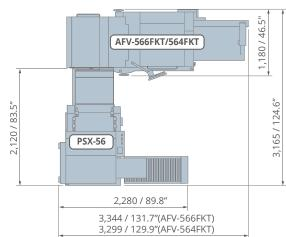
	AFV-564FKT		
Machine Configuration	4 Buckle Chute + Fold Knife + 2 Buckle Chute Below Knife		
comguration	AFV-566FKT 6 Buckle Chute + Fold Knife + 2 Buckle Chute Below Knife		
Sheet Size	Width x Length Max. 560 mm <sup>*1</sup> x 900 mm or 22.04" x 35.43" Min. 128 mm <sup>*2</sup> x 148 mm or 5.04" x 5.83" *1 558 mm or 21.965" with B-56C comb deflector buckle *2 Minimum width when the sheet is delivered from para fold section. 105 mm or 4.14" when the optional Small Sheet Size k (SSK-56V) is installed.		
Sheet Weight Range	Uncoated Paper 40 to 250 gsm Coated Paper 50 to 232 gsm		
Belt Speed	30 to 270 meters per minute or 98 to 885 feet per minute		
Production Speed	Suction Head 36,000 cycles per hour Knife 21,000 cycles per hour		
	1st Buckle Chute: 30 to 450 mm or 1.19" to 17.71" (with straight stopper) 35 to 450 mm or 1.38" to 17.71"		
	2nd Buckle Chute: 30 to 450 mm or 1.19" to 17.71" (with straight stopper) 35 to 450 mm or 1.38" to 17.71"		
	3rd Buckle Chute: 30 to 450 mm or 1.19" to 17.71" (with straight stopper) 35 to 450 mm or 1.38" to 17.71"		
Buckle Fold Length	4th Buckle Chute: 30 to 330 mm or 1.19" to 12.99" (with straight stopper) 35 to 330 mm or 1.38" to 12.99"		
Length	5th Buckle Chute: 30 to 450 mm or 1.19" to 17.71" (with straight stopper) 35 to 450 mm or 1.38" to 17.71"		
	6th Buckle Chute: 30 to 330 mm or 1.19" to 12.99" (with straight stopper) 35 to 330 mm or 1.38" to 12.99"		
	K1 Buckle Chute Below Knife (Front): 30 to 150 mm or 1.19" to 5.90"		
	K2 Buckle Chute Below Knife (Rear): 30 to 150 mm or 1.19" to 5.90"		
Vacuum Pump	Option Exhaust Velocity: 40 m <sup>3</sup> per hour or more Vacuum: -0.06 MPa Blower: +0.06 MPa Power Consumption: About 2.2 kW (60 Hz) Voltage / Frequency: 200 to 220 V or 380 to 400 V		
	Model: P-56V, P-56VUL, P-56VSH, P-56VX		
Voltage/ Frequency	3-phase 208 V, 60 Hz 3-phase 200 to 220 V, 50 or 60 Hz 3-phase 380/400/415 V, 50 or 60 Hz (Step down to 200 V by Transformer)		
Machine	AFV-564FKT W3,160 x D1,180 x H1,545 mm or W124.4" x D46.5" x H60.9"		
Dimensions	AFV-566FKT W3,205 x D1,180 x H1,545 mm or W126.2" x D46.5" x H60.9"		

		LCVV-56	
Signature Size	Width	Width x Length Max. 560 mm x 470 mm or 22.04" x 18.51" Min. 100 mm x 50 mm or 3.93" x 1.97"	
Voltage	DC24V Electricity supplied via folder connector		
Machine Dimensions	Max. W1,550 x D705 x H1,080 mm or W61.1" x D27.8" x H42.6" Min. W1,220 x D705 x H780 mm or W48.1" x D27.8" x H30.7"		

#### **CONFIGURATION 2**

#### PSX-56 (Cross Fold)

(Top View)

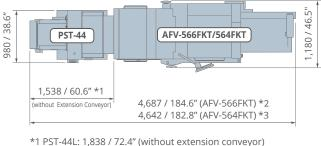


		PSX-56		
Signature Size	Width Length	<b>Width x Length</b> Max. 546 x 330 mm or 21.496" x 12.992" Min. 128 x 92 mm or 5.04" x 3.622"		
Signature/Booklet Thickness	Max. 4 mm or	Max. 4 mm or 0.15"		
Stack Height	Max. 200 mm or 7.87" Min. 10 mm or 0.40"			
Production Speed	Max. 900 stacks per hour (With continuous motion of the pushers)			
Number of Press Rollers	Air Remove Roller x 1 Press Roller x 1			
Voltage/Frequency	3-phase 200 to 220 V, 50 or 60 Hz Single Phase 200 to 240 V, 50 or 60 Hz			
Machine Dimensions	W2,120 x D2,280 x H1,080 mm or W83.5" x D89.8" x H42.6"			

#### **CONFIGURATION 3**

#### PST-44 (Parallel Fold)

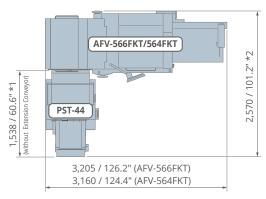
(Top View)



\*1 PST-44L: 1,838 / 72.4" (without extension conveyor) \*2 PST-44L: 4,987 / 196.4" (AFV-566FKT) \*3 PST-44L: 4,942 / 194.6" (AFV-564FKT)

#### PST-44 (Cross Fold)

(Top View)



\*1 PST-44L: 1,838 / 72.4" (without extension conveyor) \*2 PST-44L: 2,870 / 113"

	PST-	44 / PST-44L	
Signature Size	Width	Maximum Width With Offset Delivery: 440 mm or 17.322" Without Offset Delivery: 470 mm or 18.503" (In either delivery, the maximum width is 380 mm or 14.96" when the extension belt section is used.) Minimum Length 50 mm or 1.969" (When the extension belt section is used)	
Signature Thickness	Max. 4 mm or 0.15"		
Press Roller Speed	30 to 180 m per minute		
Offset Amount	30 mm or 1.18"		
Number of Press Rollers	Air Remove Roller x 1 Press Roller x 1		
Voltage/Frequency	3-phase 200 to 220 V, 50 or 60 Hz Single Phase 200 to 240 V, 50 or 60 Hz		
Machine	PST-44 : W1,845 x D980 x H1,359 mm or W72.7" x D38.6" x H53.6"		
Dimensions	PST-44L: W2,145 x D98	0 x H1,359 mm or W84.5" x D38.6" x H53.6"	

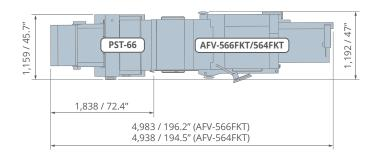
# **SPECIFICATIONS.**

Machine Dimensions. (Unit: mm / inch)

#### **CONFIGURATION 4**

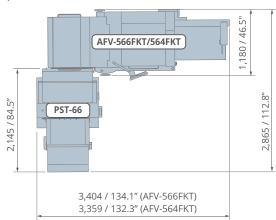
PST-66 (Parallel Fold)

(Top View)



#### PST-66 (Cross Fold)

(Top View)



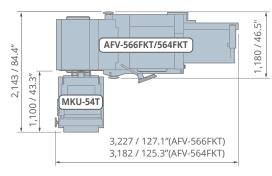
Signature SizeMaximum Width With Offset Delivery: 660 mm or 25.984" Without Offset Delivery: 690 mm or 27.165" (In either delivery, the maximum width is 380 mm or 14.96" when the extension belt section is used.) Minimum Length 50 mm or 1.969" (When the extension belt section is used.)Signature ThicknessMax. 4 mm or 0.15"Press Roller Speed30 to 180 m per minuteOffset Amount30 mm or 1.18"Number of Press RollersAir Remove Roller x 1 Press Roller x 1 Single Phase 200 to 220 V, 50 or 60 Hz Single Phase 200 to 240 V, 50 or 60 HzWachineW2.145 x D1.159 x H1.359 mm or W84.5" x D45.7" x H53.6"			PST-66
Press Roller Speed 30 to 180 m per minute   Offset Amount 30 mm or 1.18"   Number of Press Rollers Air Remove Roller x 1 Press Roller x 1   Voltage/Frequency 3-phase 200 to 220 V, 50 or 60 Hz Single Phase 200 to 240 V, 50 or 60 Hz   Machine W2 145 x D1 159 x H1 359 mm or W84 5" x D45 7" x H53 6"	Signature Size	Width With Offset Delivery: 660 mm or 25.984" Without Offset Delivery: 690 mm or 27.165" (In either delivery, the maximum width is 380 mm or 14.96" when the extension belt section is used.) Minimum Length 50 mm or 1.969"	
Offset Amount 30 mm or 1.18"   Number of Press Rollers Air Remove Roller x 1 Press Roller x 1   Voltage/Frequency 3-phase 200 to 220 V, 50 or 60 Hz Single Phase 200 to 240 V, 50 or 60 Hz   Machine W2 145 x D1 159 x H1 359 mm or W84 5" x D45 7" x H53 6"	Signature Thickness	Max. 4 mm or 0.15"	
Number of Press Rollers Air Remove Roller x 1 Press Roller x 1   Voltage/Frequency 3-phase 200 to 220 V, 50 or 60 Hz Single Phase 200 to 240 V, 50 or 60 Hz   Machine W2 145 x D1 159 x H1 359 mm or W84 5" x D45 7" x H53 6"	Press Roller Speed	30 to 180 m per minute	
Rollers Press Roller x 1   Voltage/Frequency 3-phase 200 to 220 V, 50 or 60 Hz Single Phase 200 to 240 V, 50 or 60 Hz   Machine W2 145 x D1 159 x H1 359 mm or W84 5" x D45 7" x H53 6"	Offset Amount	30 mm or 1.18"	
Voltage/Frequency     Single Phase 200 to 240 V, 50 or 60 Hz       Machine     W2 145 x D1 159 x H1 359 mm or W84 5" x D45 7" x H53 6"			
W2 1/5 x D1 159 x H1 359 mm or W8/ 5" x D/5 7" x H53 6"	Voltage/Frequency		
Dimensions	Machine Dimensions	W2,145 x D1,159 x H1,359 mm or W84.5" x D45.7" x H53.6"	

	N	/IKU-54T		
Signature Size	Width x Length Max. 538 x 350 mm or 21.1" x 13.7" Min. 165 x 80 mm or 6.5" x 3.2"			
Sheet Weight Range	Uncoated Paper 35 to 244 gsm			
Belt Speed	50 to 180 meters per minute			
Belt and Roller Gap	Fold Roller Section: Max. 2 mm or 0.024" *When making a letter fold using a A4 size booklet: Up to 3 sheets (12 pages) of normal paper of 81 gsm Up to 4 sheets (16 pages) of normal paper of 64 gsm			
Buckle Fold Length	60 to 150 mm or 2.36" to 5.90" (Manual Setting)			
Voltage/Frequency	Single Phase 208 to 240 V, 50 or 60 Hz			
Machine Dimensions	W860× D1,180 × H1,280 mm or W33.9" x D46.5" x H50.4"			

#### **CONFIGURATION 5**

#### MKU-54T (Cross Fold)

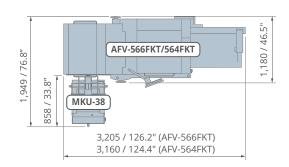
(Top View)



#### **CONFIGURATION 6**

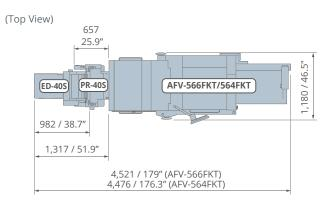
MKU-38 (Cross Fold)

(Top View)



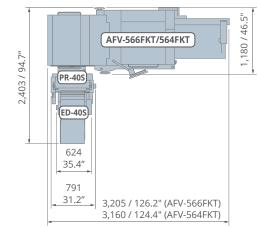
#### **CONFIGURATION 7**

PR-40S + ED-40S (Parallel Fold)



#### PR-40S + ED-40S (Cross Fold)

(Top View)



		MKU-38	
Signature Size	Width	Width x Length Max. 380 x 280 mm or 14.9" x 11.0" Min. 90 x 20 mm or 3.6" x 0.8"	
Sheet Weight Range	Uncoated Paper 35 to 210 gsm		
Belt Speed	30 to 180 meters per minute 99 to 590 feet per minute		
Belt and Roller Gap	Fold Roller Section: Max. 4 mm or 0.157"		
Voltage/Frequency	Single Phase 200 to 240 V, 50 or 60 Hz		
Machine Dimensions	W685 x D858 x H1,283.5 mm or W27.0" x D33.8" x H50.6"		

		PR-40S
Signature Size	Width	Maximum Width : 400 mm or 15.74" Minimum Width : 30 mm or 1.19" Length : 25 mm or 0.99" *Note that even if the minimum length is 25 mm or 0.99" or above, depending on the opening amount of the signatures, the signatures can sometimes not be transported or delivered between the upstream/downstream devices.
Thickness of Folded Piece	Max. 3 mm or 0.12"	
Belt Speed	30 to 180 meters per minute	
Number of Press Rollers	Press Roller x 1	
Voltage/Frequency	Single Phase 200 to 240 V, 50 or 60 Hz	
Machine Dimensions	W791 x D657 x H1,066 mm or W31.2" x D25.9" x H42.0"	

		ED-40S
Signature Size	Width	Maximum Width : 400 mm or 15.74" Length : 150 mm or 5.90" Minimum Width : 30 mm or 1.19" Length : 20 mm or 0.79" *Note that even if the minimum height is 20 mm or 0.79" or above, depending on the opening amount of the signatures, the signatures can sometimes not be transported or delivered between the upstream device and the ED-40S.
Thickness of Folded Piece	Max. 3 mm or 0.12"	
Stack Capacity	Max. 395 mm or 15.55" Min. 5 mm or 0.20"	
Belt Speed	30 to 160 meters per minute	
Voltage/Frequency	Single Phase 200 to 240V, 50 or 60 Hz	
Machine Dimensions	W982 x D624 x H1,153 mm or W38.7" x D24.6" x H45.4"	

\*The machine design and specifications are subject to change without any notice. \*Specifications may vary depending on the job, paper quality, environmental influences, and various

\*Specifications may vary depending on the Job, paper quality, environmental influences, and various other factors. Please do a test run before starting production.





#### Horizon International Inc.

1601 Asahi, Shinasahicho, Takashima, Shiga, 520-1501, Japan Phone : +81-740-25-4570 Fax : +81-740-25-5820 www.horizon.co.jp

#### Horizon GmbH

Pascalstrasse 20 25451 Quickborn / Germany Phone : +49 4106 8042-0 Fax : +49 4106 8042-199 www.horizon.de